





# STANDARD AND SLIMLINE AVAILABLE Metal Panels-Knee Wall/Curb Wall Systems



CONTACT US AT www.denalipanelsystem.com

# STANDARD AND SLIMLINE AVAILABLE Metal Panels-Open Tread Systems




Our Made in the U.S.A. Denali Panel System-Metal Panel was developed in 2017, by our CEO and Founder Ed McHugh who has been an innovator in the stair business for over 30 years.

Denali Panel System gives a modern yet transitional look that appeals to customers nationwide! This version is also available in the SlimLine version- the same feel just in a slimmer steel tube to streamline the look even more.

The Denali Panel System is easy to install. The pre-assembled nature of the panels speeds up installation. Panels require only a few screws for installation-no glue, sanding, marking, and drilling of baluster holes, or cutting to fit! Every panel is pre-drilled on the top rung and screws are included for easy handrail installation.

The Denali Panel System-Metal Panel comes with Low Sheen Black as a standard finish. Custom colors available.

## STANDARD AND SLIMLINE AVAILABLE Aluminum Panels



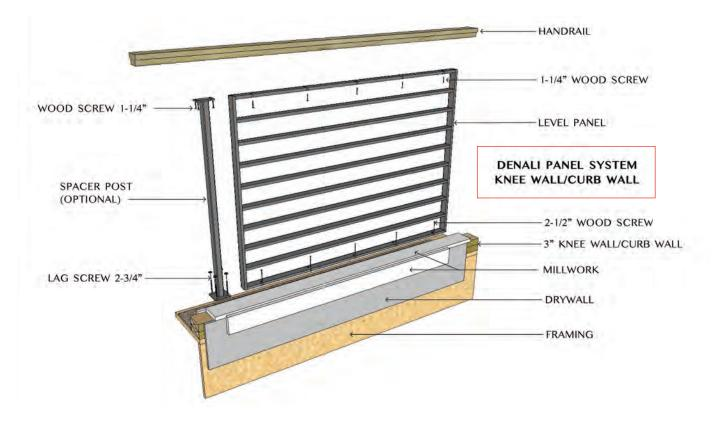
The Denali Panel System-Aluminum Panel is the exterior solution for completely modernizing deck railing and stair designs. Aluminum Panels complement the interior panels giving your project continuity and flow from interior to exterior!

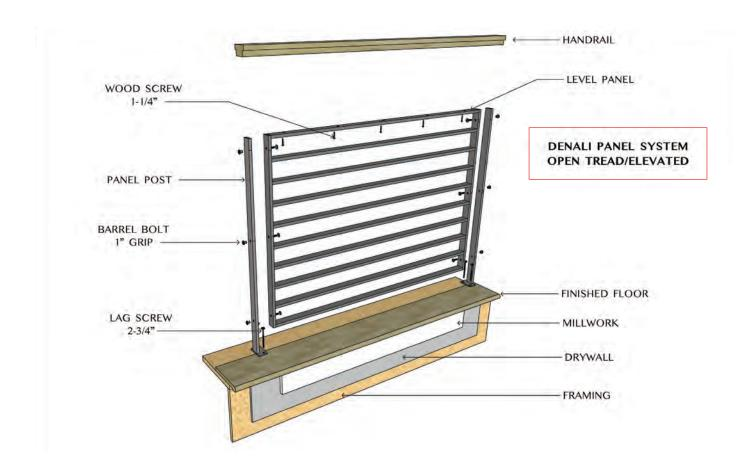
The Denali Panel System-Aluminum Panel gives you a modern yet transitional look that appeals to customers nationwide! This version is also available in the SlimLine version!

The Denali Panel System-Aluminum Panel comes with Low Sheen Black as a standard finish. Custom colors available.



#### AVAILABLE IN STEEL OR ALUMINUM FOR INTERIOR AND EXTERIOR APPLICATIONS

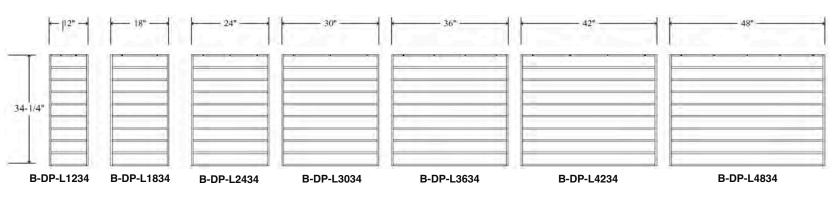




#### AVAILABLE IN STEEL OR ALUMINUM FOR INTERIOR AND EXTERIOR APPLICATIONS

STEEL PANELS 1/2" X 1-1/2" OR 1/2" X 1" (SLIMLINE) ALUMINUM PANELS 3/4" X 1-1/2"OR 1/2" X 1" (SLIMLINE) CUSTOM ANGLES AND SIZES AVAILABLE. CONTACT US FOR A CUSTOM ORDER FORM

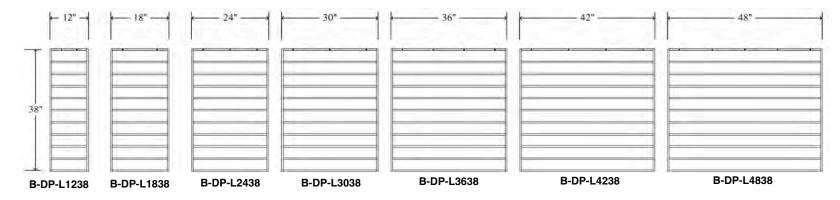
## LEVEL PANELS 34-¼" Knee Wall/Curb Wall or Elevated



CUSTOM COLORS AVAILABLE ORDER RAW AND PAINT YOURSELF



LEVEL PANELS 38" Flush Mount or Elevated for a 42" Code Railing Height



For elevated panels, include panel post kit. All panel post kits come with two posts and all hardware required for easy installation.

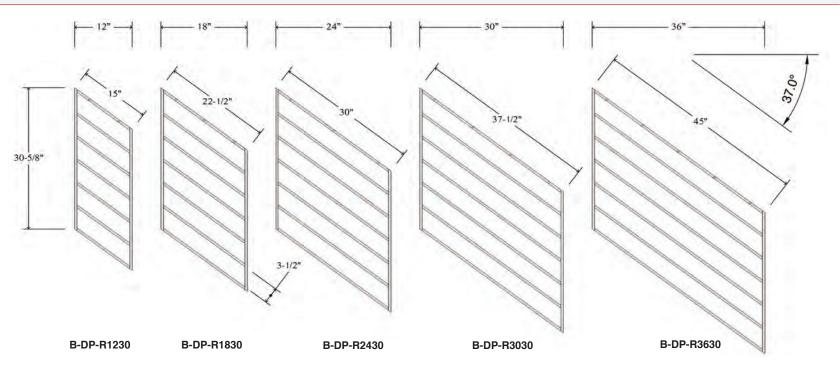
Please contact us directly for Aluminum and Slim Line panel SKU numbers.

2

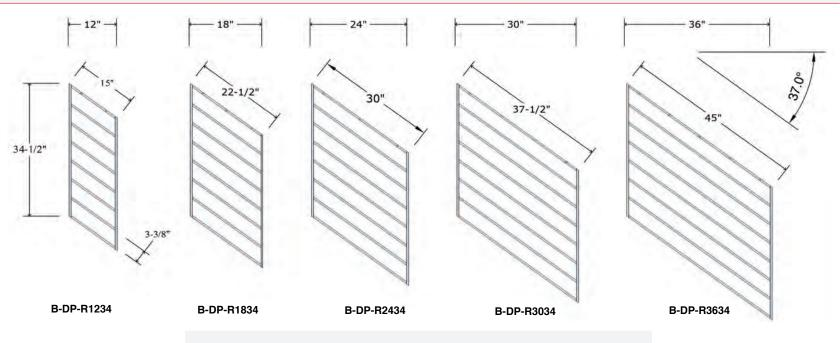
#### STOCK RAKE PANELS ARE DESIGNED FOR 7-1/2" RISE AND 10" RUN (37°)

STEEL PANELS 1/2" X 1-1/2" OR 1/2" X 1" (SLIMLINE) ALUMINUM PANELS 3/4" X 1-1/2" OR 1/2" X 1" (SLIMLINE) CUSTOM ANGLES AND SIZES AVAILABLE. CONTACTUS FOR A CUSTOM ORDER FORM

## RAKE PANELS 30-%" Knee Wall/Curb Wall



RAKE PANELS 34-½" Open Tread



For elevated panels, include panel post kit. All panel post kits come with two posts and all hardware required for easy installation.

Please contact us directly for Aluminum and Slim Line panel SKU numbers.

#### DENALI PANEL SYSTEM IS COMPLETELY CUSTOMIZABLE QUICK AND EASY TO INSTALL

В

С

Α

#### **PANEL POST - STEEL**

# **PANEL POST - ALUMINUM**

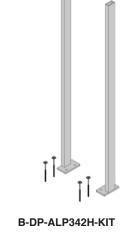


B-DP-P1222H-KIT


PANEL POST KIT INCLUDES:

(2) PANEL POSTS(4) 2-3/4" LAG SCREWS(6) 1" GRIP POST AND BARREL BOLT

A. B-DP-P124H- 1/2" X 1-1/2" X 47" (4 HOLE)
B. B-DP-P122H- 1/2" X 1-1/2" X 47" (2 HOLE)
C. B-DP-B12- 1/2" X 1-1/2" X 45"

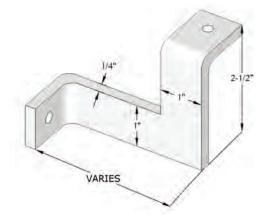


PANEL POST KIT INCLUDES: (2) PANEL POSTS (4) 3" LAG SCREWS



A. B-DP-ALP344H- 3/4\*X1-1/2\*X47\* (4 HOLE)
B. B-DP-ALP342H- 3/4\*X1-1/2\*X47 (2 HOLE)
C. B-DP-ALB- 34-3/4\*X1-1/2\*X45\*

## **MODERN RAIL BRACKET**

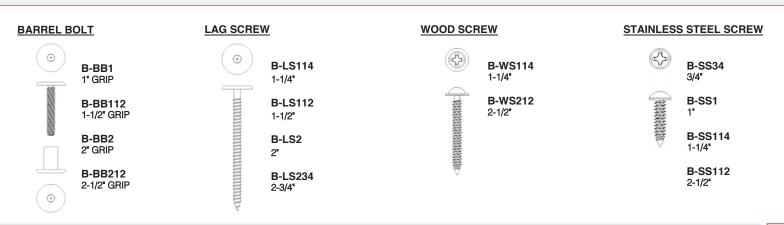


AVAILABLE IN 3 SIZES FASTENERS INCLUDED CUSTOM COLORS AVAILABLE

B-MRB-312 - 3-1/2" STANDARD OFFSET B-MRB-414 - 4-1/4" CURB WALL OFFSET B-MRB-512- 5-1/2" OPEN TREAD OFFSET



### **FASTENERS**

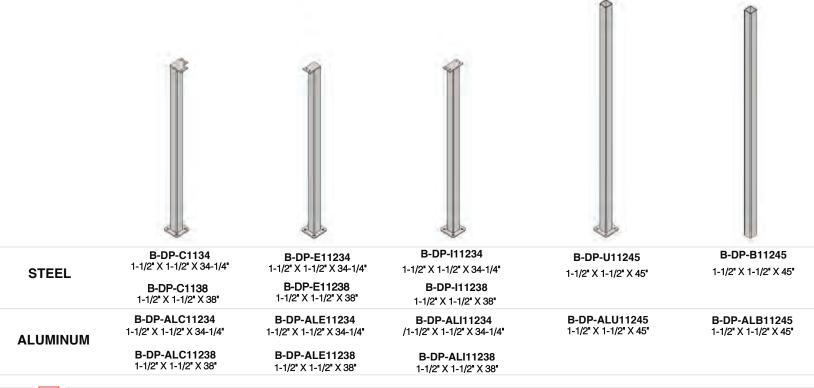


DENALI PANEL SYSTEM IS COMPLETELY CUSTOMIZABLE QUICK AND EASY TO INSTALL




# POST 1-1/2" - SQUARE STEEL & ALUMINUM

۶Ŵ



CONTACT US AT www.denalipanelsystem.com

# SLEEK, HIGH-END LOOK



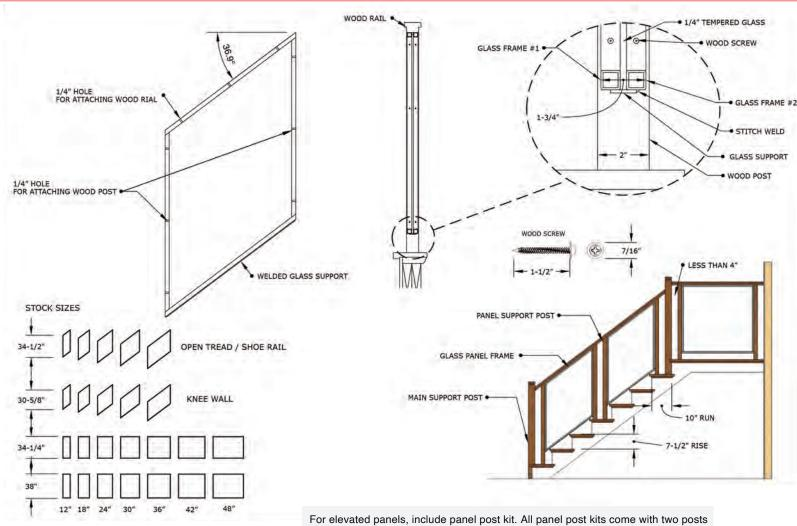
We are excited to announce another version of the VERY POPULAR Denali Panel System-Glass Panel! They have been a favorite for interior designers and builders who are looking to transform homes, adding a modern and open finish! The Denali Panel System-Glass Panels come in the exact sizing as the steel versions.

The Denali Panel System-Glass Panels are fabricated from tube steel with a standard Low Sheen Black finish. Custom colors available.

The NEW Denali Panel System-Glass Panel will completely modernize stairway and railing designs with a sleek, high-end look for a fraction of the cost.


#### DENALI PANEL SYSTEM IS COMPLETELY CUSTOMIZABLE QUICK AND EASY TO INSTALL

### **GLASS PANELS**



and all hardware required for easy installation.

Please contact us directly for Aluminum and Slim Line panel SKU numbers.





# **OUR MISSION**

Design unique, modern, stylish and affordable modular interior and exterior rail systems for industry manufacturers, distributors and builders.

XXXX



EMAIL info@brookfieldstairs.com

WEBSITE www.denalipanelsystem.com

> PHONE 206-972-7888



SCAN ME